# HITACHI Inspire the Next

# NEXTA DSC



# DSC Measurement of Polypropylene

The effects of heat treatment on polymer crystallinity

# INTRODUCTION

Polypropylene (PP) is a crystalline polymer that is cheap, excellent formability, resist water, chemical resistant and high strength. Due to these characteristics, it is used as a general-purpose plastic in a wide variety of products, including food packaging, electrical products, medical materials, car parts and synthetic paper.

When PP is formed, its crystal formation changes according to the heat treatment temperature and the conditions of the cooling process. These changes create differences in strength, heat resistance and pressure bonding properties. Foodrelated products may be thermally sterilized after packaging. Therefore, it is important to understand how to manage the desired crystallized state for the product and the effects of heat treatment on crystallinity.

In this brief, differential scanning calorimetry (DSC) is used to evaluate the crystallinity of PP molds.

# MEASUREMENT

The samples were commercially-available PP sheets. The NEXTA DSC200 differential scanning calorimeter was used for the measurements.

Measurement condition 1 evaluated the temperature dependence of crystal structure. An untreated sample weighing 0.5mg was heated from room temperature to 200°C at 10°C/ min in a nitrogen atmosphere. In addition, thermally treated samples were created by heating them to 110, 115, and 120°C and the quench them. These samples were then measured under the same conditions as condition 1.

Measurement condition 2 evaluated the temperature dependence of crystallization. Samples weighing 3mg were heated to 200°C in a nitrogen atmosphere to melt them. Next, they were quenched to 120, 123, 125, 127 or 130°C and held at that temperature for 15 to 50 minutes.

## RESULTS

#### 1 The effects of heat treatment on PP crystallinity

Figure 1 shows the DSC curves for measurement condition 1. All samples showed an endothermic peak due to PP melting around 160°C. Furthermore, on the low temperature side of the endothermic peak, the untreated sample showed a smooth DSC curve between 110 and 125°C while the treated samples showed a minute peak.

Figure 2 enlarges the results around 120°C. The treated samples showed minute endothermic peaks of several tens of µW near their heat treatment temperatures. Each heat treatment temperature produced a different crystal structure. The peaks in the figure are considered the melting points of these structures during DSC measurement.

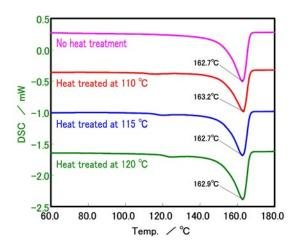


Figure 1 DSC curves for Measurement Condition 1

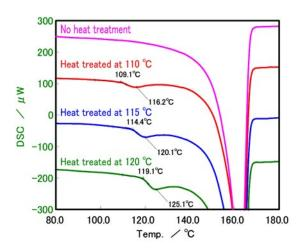


Figure 2 Enlarged views of the DSC curves for Figure 1

#### 2 Measurement of isothermal crystallization

Figure 3 shows the DSC curves for measurement condition 2. PP crystallization produced an exothermic peak at each holding temperature. The lower the holding temperature, the sharper the peak and the earlier the peak top occurred. The higher the holding temperature, the broader the peak and the later the peak top occurred. This occurred because the higher the temperature, the greater the freedom of molecular motion, which makes crystallization more difficult and increases the time required for crystallization to be completed. The relation of crystallization temperature and crystallization time can be investigated using these results.

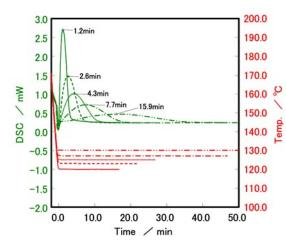


Figure 3 DSC curves for Measurement Condition 2



## SUMMARY

In this brief, DSC measurements of PP sheets were used to investigate crystallization differences caused by heat treatments and different heat treatment temperatures. The results showed the effects of heat treatment during formation. These results make it possible to determine the appropriateness of heat treatment conditions and infer what kind of heat treatment was performed.

Agents are sometimes added to PP molds, including additives such as antioxidants and nucleating additives to stimulate crystallization or whiten products. Furthermore, crystal growth may differ by formation temperature due to the presence of crystal nucleus, even after melting. DSC measurement of isothermal crystallization is effective in evaluating these characteristics and shows the effects of additives and appropriateness of formation temperature.

Many applications have been optimized for Hitachi High-Tech Analytical Science's thermal analyzers. For more information on other applications, please contact our experts at **contact@hitachi-hightech.com**.



# NEXTA DSC SERIES: HIGH ACCURACY MATERIALS CHARACTERIZATION

Designed for accurate determination melting point, glass transition and crystallization temperatures, our range of differential scanning calorimeters deliver excellent sensitivity and baseline flatness.

The NEXTA DSC range offers:

- High sensitivity and baseline performance, with unique furnace design for accuracy Real View camera system that allows you to watch material behavior on screen
- Intuitive, easy-to-use software, with advanced functionality for specific applications
- Reliable auto-sampler testing and auto analysis function for faster testing
- High degree of flexibility, allowing for addition of options after installation

#### Visit **www.hitachi-hightech.com/hha** for more information.

#### Hitachi High-Tech Analytical Science

This publication is the copyright of Hitachi High-Tech Analytical Science and provides outline information only, which (unless agreed by the company in writing) may not be used, applied or reproduced for any purpose or form part of any order or contract or regarded as the representation relating to the products or services concerned. Hitachi High-Tech Analytical Science's policy is one of continued improvement. The company reserves the right to alter, without notice the specification, design or conditions of supply of any product or service.

Hitachi High-Tech Analytical Science acknowledges all trademarks and registrations.